J.P Morgan Healthcare Conference January 12<sup>th</sup>, 2021

## \*\*\*\* LUPIN

# Lupin Limited Vinita Gupta, CEO



### Safe Harbor Statement



Materials and information provided during this presentation may contain 'forward-looking statements'. These statements are based on current expectations, forecasts and assumptions that are subject to risks and uncertainties which could cause actual outcomes and results to differ materially from these statements.

Risks and uncertainties include general industry and market conditions, and general domestic and international economic conditions such as interest rate and currency exchange fluctuations. Risks and uncertainties particularly apply with respect to product-related forward-looking statements. Product risks and uncertainties include, but are not limited to, technological advances and patents obtained by competitors. Challenges inherent in new product development, including completion of clinical trials; claims and concerns about product safety and efficacy; obtaining regulatory approvals; domestic and foreign healthcare reforms; trends toward managed care and healthcare cost containment; and governmental laws and regulations affecting domestic and foreign operations.

Also, for products that are approved, there are manufacturing and marketing risks and uncertainties, which include, but are not limited to, inability to build production capacity to meet demand, unavailability of raw materials, and failure to gain market acceptance.

You are cautioned not to place undue reliance on these forward-looking statements, which reflect our opinions only as of the date of this presentation.

The Company disclaims any intention or obligation to update or revise any forward-looking statements whether as a result of new information, future events, or otherwise.

## **Lupin Today**



#### **Globally Ranked**

### 10<sup>th</sup>

Largest Generic company (by sales¹)

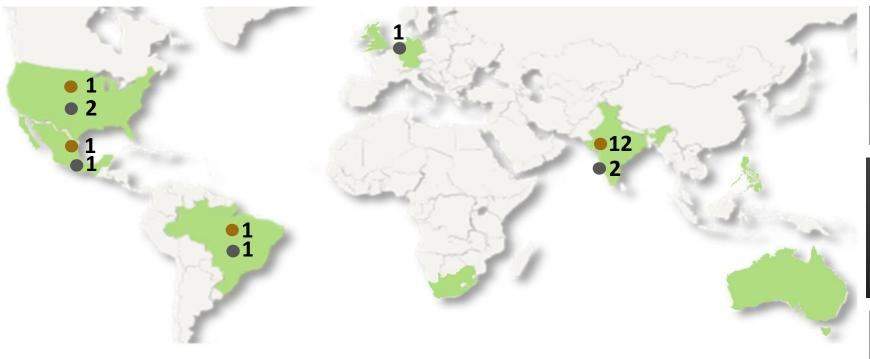
### 5<sup>th</sup>

Largest Indian
Pharma
(by global sales1)

## Financial Metrics

Market	6.6 bn
Cap <sup>(4)</sup>	USD
Revenue	2.1 bn
(FY20) (5)	USD
EBITDA	401 mn
(FY20) (5)	USD

A PROMISING FUTURE



- 20,500+ Global employees
- 12 USFDA inspected sites
- 30 bn+ extended unit capacity

15 Mfg. sites

- 7 R&D sites
- 436 US ANDAs;280 approved
- 46 pending US First to Files

#### **Major Markets**

# 3rd Largest in the US (by prescriptions²)

# 6<sup>th</sup> India Pharma Market Rank (by sales²)



Research

Manufacturing

## CY20 Highlights and Recent Performance



**COVID Response:** Delivered our mission of Ensuring the health and well-being of our people while maintaining our supply of life-saving medicines

**Increasing Sales Momentum:** Achieving sustained quarterly growth

Pipeline Progress: 16 ANDA approvals and 13 filings with the US FDA

**CGx Platform Successes:** Biosimilar and Inhalation launches at scale

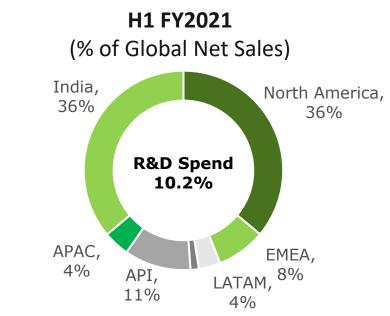
- European launch of bEtanercept with Commercial partner Mylan
- Launch of Albuterol reached 8%+ generic market share for Q3 FY21<sup>3</sup>

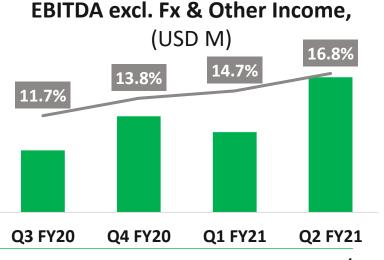
EBITDA Acceleration: Increased EBITDA 2%+ during Q2 FY21

- Optimized Global man-power spend
- Wound down loss-making Brazilian Dermatology franchise
- Restructured US Women's Health infrastructure and spend

**Sustained Quality Momentum:** 16 consecutive positive outcomes on Major agency audits during CY20 (USFDA, MHRA, PMDA, ANVISA, Cofepris)

- Track record of success on desktop audits from WHO and TGA (4 total)
- Actively addressing FDA's Somerset observations





### US Generics: Established Leader



#### Consolidating our position in the US<sup>1</sup>

#3

121

62

US Pharma ranking (by TRx)

Top 3 by market share (Number of products)

Market leader (Number of products)

#### **US Generics Portfolio**

29%

Average
market share
(marketed products)

181

Products marketed (cumulative) 156

Filings pending approval (cumulative)

#### **Robust base business**

- Top 25 products drive the base business with strong market share
- Strategic supply chain capability maintained throughout the COVID related disruptions

#### Focus on Key launches and Growth drivers

- 12 Launches completed this FY driving top-line growth
- Continued maximization of uptake for Levothyroxine
- Launched and further ramping up Albuterol
- Mid-term launch schedule de-risked with ~65% filed

#### **Entry into New Channels**

- Building presence in hospital / institutional channel
- Focusing on Go-to-Market capability for injectables and Biosimilars
- Accelerating BD efforts to augment injectables pipeline (e.g. Liposomes)

## India: Consistent Outperformer



#### **Consistently outpacing market**

## Overall Rank in IPM #5

#7

#6

MAT Sep-20

MAT Sep-16

Jan-Sep 20

#### Leadership across cardiac, diabetes, and respiratory TA's

	5 Year CAGR%		Lupin Rank <sup>1</sup>	
Therapy	Market	Lupin	MAT Jun-16	MAT Jun-20
Cardiac	10%	10%	3	3
Anti-diabetics	15%	21%	4	3
Respiratory	10%	15%	4	2

#### Partner of choice for in licensing

Rich in licensed portfolio of >30 brands 15+ partners including





#### OTC

Wellness focus







GI Health

#### **Providing COVID Support**

Launched Covihalt - Lupin's Favipiravir drug Launched Lupisafe line of sanitization products



## Strategic Vision: A Well-Diversified Pharma Company



#### **Integrated Global Quality Culture**

#### **Novel products**

Committed to building robust specialty business

#### **Complex Generics**

Investing heavily in the development of high barrier therapeutics

## Strong Generics Foundation

Amongst the Top 10 generic companies in the World

**US Generics** 

Growth driven by a diversified portfolio

Execution on high-value opportunities

#### North America Women's Health

Capability building and portfolio expansion

#### NaMuscla Franchise

Geographic expansion and partnership

Novel Oncology Research Platform

Pipeline acceleration

## Global Inhalation Platform

Execution and scaling in our markets and beyond

## Global Biosimilars Business

Launch execution, Portfolio expansion and Development

Global Long Acting and US Gx Injectables Clinical execution and Scale

#### **India Region Formulations**

Achieving Top 3 by share

Build select adjacencies

## Other Growth Markets

Self Sustenance, Growth and Operating Leverage

#### Commercial leverage through In-licensing, M&A and Partnerships

Highly scaled and efficient Research, Development and Operational capabilities

## Material Progress on Growth Platform Investments



Timing of material contribution



Accelerating Global Inhalation strategy leveraging synergistic platform investments



Robust suite of depot, liposomal, Peptide and Iron colloid generic therapies



Exceptional R&D capabilities paired with evolving commercial capabilities

FY21+



Leverages R&D capabilities and US WHC footprint

## **Evolving our Specialty Focus**



## United States:

Women's Health

#### **Historic launches**

**2004:** Launched Suprax <sup>™</sup> oral suspension to pediatricians

**2012:** Launched Suprax<sup>™</sup> for uncomplicated UTI

**2016:** Acquired Methergine<sup>™</sup> for Postpartum Hemorrhage

**2018:** Launched Solosec<sup>™</sup> for BV

#### 2021 Onwards

- Accelerating Solosec through Trichomoniasis indication<sup>1</sup> and maximizing access wins
- Expanding portfolio through BD&L
- Progressing internal pipeline

#### Solosec mechanism of action + differentiation

MoA: 5-nitroimidazole antimicrobial

• **Dosage:** Single packet **(2g)** of granules taken once orally



No Alcohol restriction



No creams



8 out of 10 patients found it easy to take their Solosec dose (N=85)

Canada:
Gastrointestinal

**2015:** Zaxine ™ (Rifaximin) for treatment of HE

**2019:** Zaxine<sup>™</sup> for treatment of IBS-D

**2021:** Relistor <sup>™</sup> for OIC for patients in palliative care

- Expanding portfolio through BD&L activities
- Expanding portfolio in Women's Health

**European Union:** Neurology

**2019:** Launched Namuscla<sup>™</sup> for symptomatic treatment of Myotonia in adults with non-dystrophic Myotonic disorders

**2020:** Broadened direct presence, partnered with country specific distribution partners

- Continuing to expand geographic footprint
- Progressing clinical programs in Dystrophic
   Myotonia and Pediatric indications

## Progressing our Oncology Pipeline



#### Track record of success

#### AbbVie / MALT1 Partnership (2018)

#### abbvie

- AbbVie licensed Lupin's MALT1 (Mucosa-Associated Lymphoid Tissue Lymphoma Translocation Protein 1) Inhibitor Program
- AbbVie intends to pursue development across a range of hematological cancers
- AbbVie paid Lupin US\$ 30mn Upfront + milestone payments up to US\$ 947mn and royalty on sales

#### Boehringer Ingelheim (BI)/ MEK Partnership (2019)



- BI in licensed Lupin's proprietary MEK inhibitor compound for clinical development in combination with its emerging KRAS inhibitor pipeline to address KRAS-driven cancers
- Strengthens BI's gastrointestinal and lung cancers pipeline
- Lupin received US\$ 20mn upfront payment with potential total milestones of more than US\$ 700mn and royalty on sales

#### **Differentiated Portfolio**

Therapeutic Target	Development Stage	Possible Indications	
Immuno-Oncology (STING Agonist)	IND enabling studies	Solid Tumors & Hematological cancers	
Epigenetic control (PRMT5 Inhibitor)	IND enabling studies	Lymphomas	
RAS Targeting	Lead to candidate	KRAS mutant cancers	
Synthetic Lethality	Hit to lead	(undisclosed)	
Epigenetic control	Hit to lead	(undisclosed)	

## Living our Values and Purpose in 2021 and beyond...







## **THANK YOU**

