

Investor Presentation Q3 FY2021

January 28, 2021

Safe Harbor Statement



Materials and information provided during this presentation may contain 'forward-looking statements'. These statements are based on current expectations, forecasts and assumptions that are subject to risks and uncertainties which could cause actual outcomes and results to differ materially from these statements.

Risks and uncertainties include general industry and market conditions, and general domestic and international economic conditions such as interest rate and currency exchange fluctuations. Risks and uncertainties particularly apply with respect to product-related forward-looking statements. Product risks and uncertainties include, but are not limited to, technological advances and patents obtained by competitors. Challenges inherent in new product development, including completion of clinical trials; claims and concerns about product safety and efficacy; obtaining regulatory approvals; domestic and foreign healthcare reforms; trends toward managed care and healthcare cost containment; and governmental laws and regulations affecting domestic and foreign operations.

Also, for products that are approved, there are manufacturing and marketing risks and uncertainties, which include, but are not limited to, inability to build production capacity to meet demand, unavailability of raw materials, and failure to gain market acceptance.

You are cautioned not to place undue reliance on these forward-looking statements, which reflect our opinions only as of the date of this presentation.

The Company disclaims any intention or obligation to update or revise any forward-looking statements whether as a result of new information, future events, or otherwise.

Lupin – Awards and Accolades



- Vinita Gupta named among Most Powerful Women in Business in India #7 by Fortune India
- India Pharma Leader Award India Pharma 2020 and India Medical Device 2020 conference organized by FICCI and the Ministry of Chemicals and Fertilizers, GOI
- Lupin ranked No.1 in the Biotech and Pharma, and amongst Top 50 large organisations in the list of top 100 − Great Place to Work[™] for 2019-20
- LHWRF won Greentech CSR India Award
- Lupin's Ankleshwar Facility won the Gold Award American Society for Quality; Gold Award for Improvement Project in Manufacturing and Operation by CII, Gold Award at the National Award for Manufacturing Competitiveness Assessment conducted by International Research Institute of Management and Gold Award in 13th Cycle of QCI - D.L. Shah Quality Awards
- Lupin's Goa Facility won the **Gold Category Award** in 13th Cycle of QCI-D.L. Shah Quality Awards
- 3 sites rated 7 by ISRS (International Sustainability Rating System), the highest score in the pharmaceutical sector globally
- In house Tax Director of the year (Ramesh Khaitan) and In house Indirect Tax team of the year
 ITR Asia Tax Awards 2020
- Sreeji Gopinathan in CIO Power List 2020 RPA Icon from Core media
- Won 5 INDIASTAR Awards for Excellence in Packaging 2020
- "BEST Award" from Association of Talent Development 2019
- India Pharma Innovation of the Year 2019 Department of Pharmaceuticals, GOI



MSKESSON







INDIA

2019



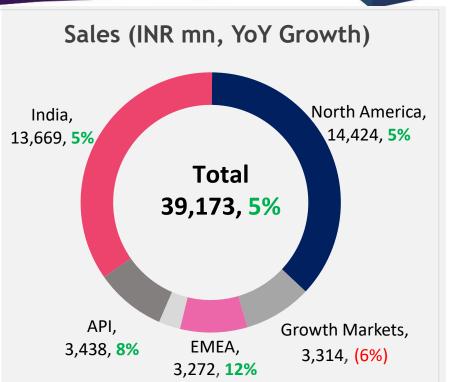




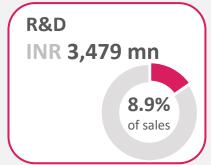


Q3 FY2021 Snapshot











Mr. Nilesh.D.Gupta
Managing Director
Lupin Limited

trajectory "We continue our profitability improved and sustainable business growth. All our major businesses delivered robust growth amidst pandemic related challenges and a weak flu season, reflecting the resilience our business. The of ramp up our complex generics and inline business helped expand our gross margins, while cost controls delivered the desired operating leverage. Delivering on quality and compliance remains an important organizational priority."

Important developments

Commercial

- Resilient US generics business registered growth despite limited seasonal products uptake
- Albuterol ramped up to 8%+ generic market share for Q3 FY21², expect further ramp up ahead
- In India, our Anti-Diabetic, Cardiac and CNS therapeutic segments registered robust (mid to high teens) growth

Pipeline

- Received 5 ANDA approvals during the quarter; 152 ANDAs pending review
- USFDA acceptance of supplemental New Drug Application (sNDA) for Solosec (secnidazole) to treat Trichomoniasis
- 7 brands launched in India in Q3FY21

Regulatory

 Somerset USFDA observations - Initial response and first update submitted

1. Before Fx & Other Income 2. IQVIA Weekly NPA data

Strategic Vision

Well Diversified Pharma Company



Integrated Global Quality Culture

Novel products

Committed to building robust specialty business

Complex Generics

Investing heavily in the development of high barrier therapeutics

Strong Generics Foundation

Amongst the Top 10 generic companies in the World

US Generics

Growth driven by a diversified portfolio

Execution on high-value opportunities

North America Women's Health

Capability building and portfolio expansion

NaMuscla Franchise

Geographic expansion and partnership

Novel Oncology Research Platform

Pipeline acceleration

Global Inhalation Platform

Execution and scaling in our markets and beyond

Global Biosimilars Business

Launch execution, Portfolio expansion and Development

Global Long Acting and US Gx Injectables

Clinical execution and Scale

India Region Formulations

Achieving Top 3 by share

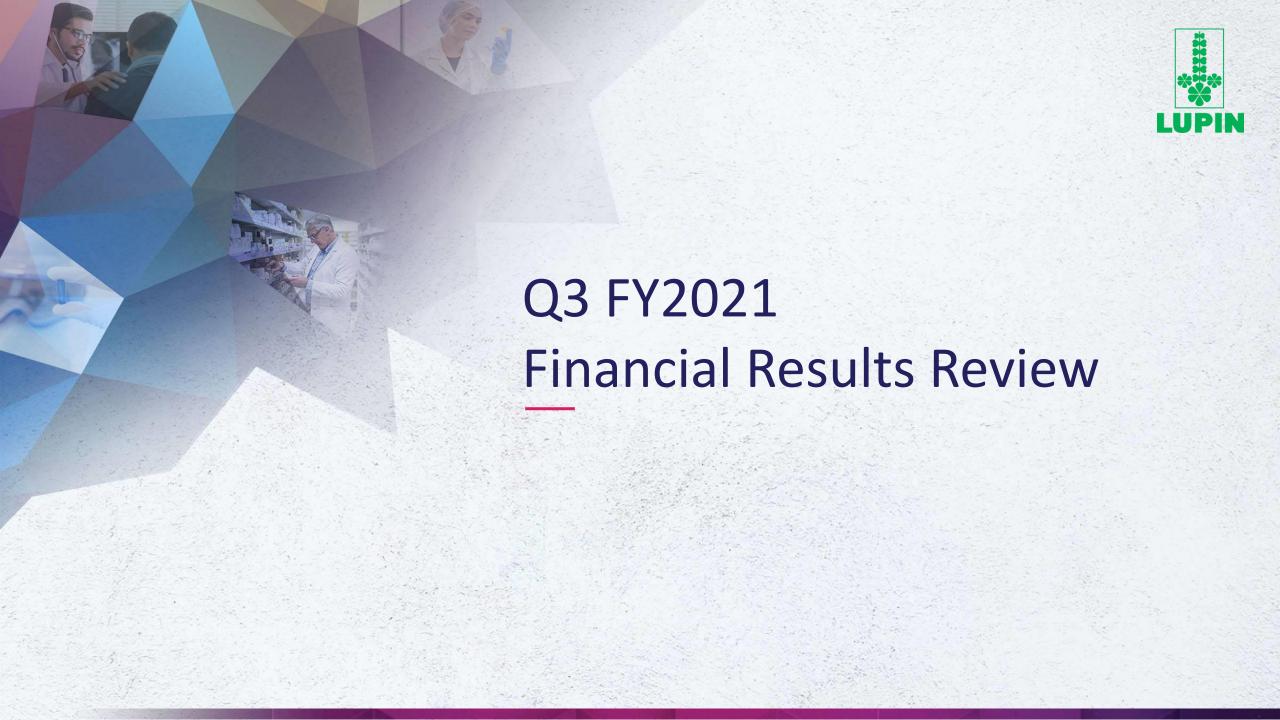
Build select adjacencies

Other Growth Markets

Self Sustenance, Growth and Operating Leverage

Commercial leverage through In-licensing, M&A and Partnerships

Highly scaled and efficient Research, Development and Operational capabilities



P&L Highlights – Q3 FY2021



Amount in INR mn	Q3 FY21	% of sales	Q2 FY21	% of sales	QoQ growth	Q3 FY20	% of sales	YoY growth
Net sales	39,173	100.0%	37,818	100.0%	3.6%	37,161	100.0%	5.4%
Other operating income	1,001		532			532		
Total revenue	40,174		38,350		4.8%	37,693		6.6%
Gross profit (excl. other operating income)	25,423	64.9%	24,001	63.5%	5.9%	23,568	63.4%	7.9%
EBITDA	7,999	20.4%	6,061	16.0%	<i>32.0%</i>	5,227	14.1%	<i>53.0%</i>
PBT before exceptional item	5,247	13.4%	3,598	9.5%	45.8%	1,809	4.9%	190.0%
Exceptional item ¹	-		-		-	2,887	7.8%	NA
PBT after exceptional item	5,247	13.4%	3,598	9.5%	45.8%	(1,078)	(2.9%)	NA
Profit after Tax	4,412	11.3%	2,131	5.6%	107.0%	(8,748)	(23.5%)	NA
Net Profit from continuing operations	4,383	11.2%	2,110	5.6%	107.7%	(8,685)	(23.4%)	NA
Profit/(Loss) from discontinued operations	0	NA	0	NA	NA	335	0.9%	NA
Profit/(Loss) for the period	4,383	11.2%	2,110	5.6%	107.7%	(8,350)	(22.5%)	NA

For Q3FY20: Exceptional item includes (i) Divestiture of Japan Operations: INR 2,941 mn and (2) Impairment of Gavis Assets triggering a reversal of the Deferred Tax Assets: INR 4,054 mn

North America

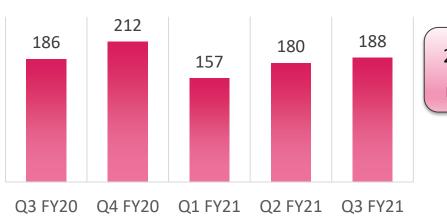


Q3FY21				
YoY	QoQ			
4.8%	3.1%			



Resilient generics business

US quarterly sales (US\$ mn)



28.8% average market share²

US Generics: Established Leader

3rd

152

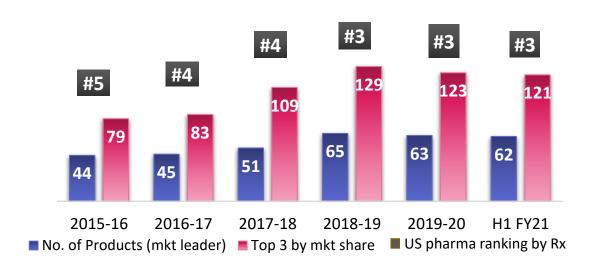
<u>200</u>

US
(by prescriptions¹)

Filings pending approval (cumulative)

DMF filings (cumulative)

Consolidating our position in the US²



- Resilient US Generics business registered growth amidst a weak flu season
- Continued focus to maximize uptake of Albuterol
- SolosecTM: sNDA accepted; once approved in Trichomoniasis, would be the only single oral dose approved for both BV and Trichomoniasis
- 46 FTF's incl. 16 exclusive FTF await USFDA approval

Note:

1. IQVIA Dec-20 2. IQVIA Sep-20

India



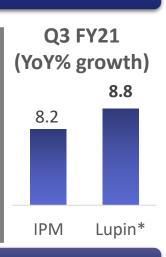
Q3FY21				
YoY	QoQ			
5.4%	1 2.6%			



Consistent Outperformer

India quarterly Sales (INR bn)





RANK (MAT Dec'20)

Strong portfolio

BRANDS

2 brands in Top 100

11 brands in Top 300

GLUCONORM-G	33
HUMINSULIN	76
BUDAMATE	105
GIBTULIO	139
CIDMUS	171
ONDERO	179
TONACT	189
IVABRAD	249
RABLET – D	273
AJADUO	284
ONDERO MET	292

Leadership across cardiac, diabetes, and respiratory

	5 Year (CAGR %	Lupin Rank ¹		
Therapy	Market	Lupin	MAT Dec-15	MAT Dec-20	
Acute	7%	4%	13	15	
Chronic	11%	14%	5	4	
Cardiac	11%	11%	3	3	
Anti-diabetics	14%	21%	5	3	
Respiratory	9%	13%	3	2	

- Branded formulations up 8.8% YoY in Q3FY21 (8.4% for IPM¹)
- 65% Chronic contribution¹; Our chronic segment grew 12.9% against 9.7% chronic market growth in Q3 FY21¹; our chronic segment grew 11.4% YoY in 9MFY21¹ (vs 8% for chronic market)
- For Lupin, Anti-Diabetic, Cardiac and CNS registered robust (mid to high teens) growth; double digit growth in GI
- 6 cardiac brands and 1 antineoplastic brand launched in Q3
- ~7,700 domestic sales force strength

Other Markets



Developed

EU5

Germany: EUR 8.1 mn sales in Q3 FY21

- Our 1st biosimilar Nepexto® (bEtanercept) launched in Germany through commercial partner
- ARVs, Inhalation and CNS are the key focus therapeutic segments

Australia

- 4th largest generics player³
- Q3 FY21 revenues of AU\$ 15.7 mn (up 35% YoY) driven by competitor issues & high margin launches

Emerging markets

South Africa

- 3rd largest Rx generics player²; Market leader in CVS space
- ZAR 323 mn sales in Q3 FY21 (up 12% YoY)

Brazil

- BRL 66 mn sales in Q3 FY21 (up 39% YoY)
- Outperformed market growth across the generics and OTC segment

Mexico

- MXN 188 mn sales in Q3 FY21 (up 2% YoY)
- Market Leader in Ophthalmology (#2 in units) with a national footprint

API + Global Institutional

- API revenues grew 8% YoY in Q3 FY21
- Continued leadership in anti-TB Institutional business

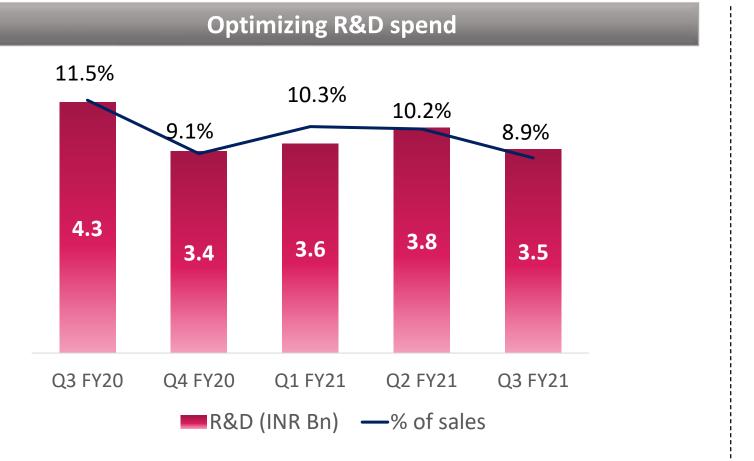
Nota.

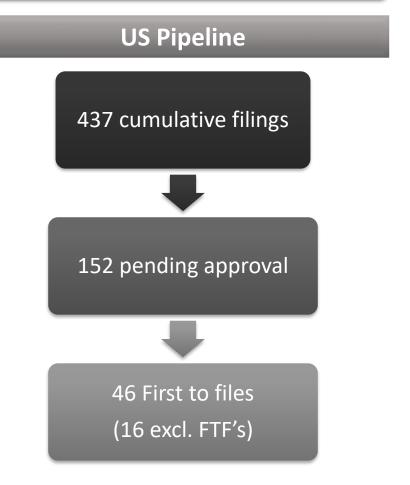
1. IQVIA Dec-20 2. IQVIA Nov-20 3. IQVIA Sep-20

R&D – Higher focus on complex products and FTFs



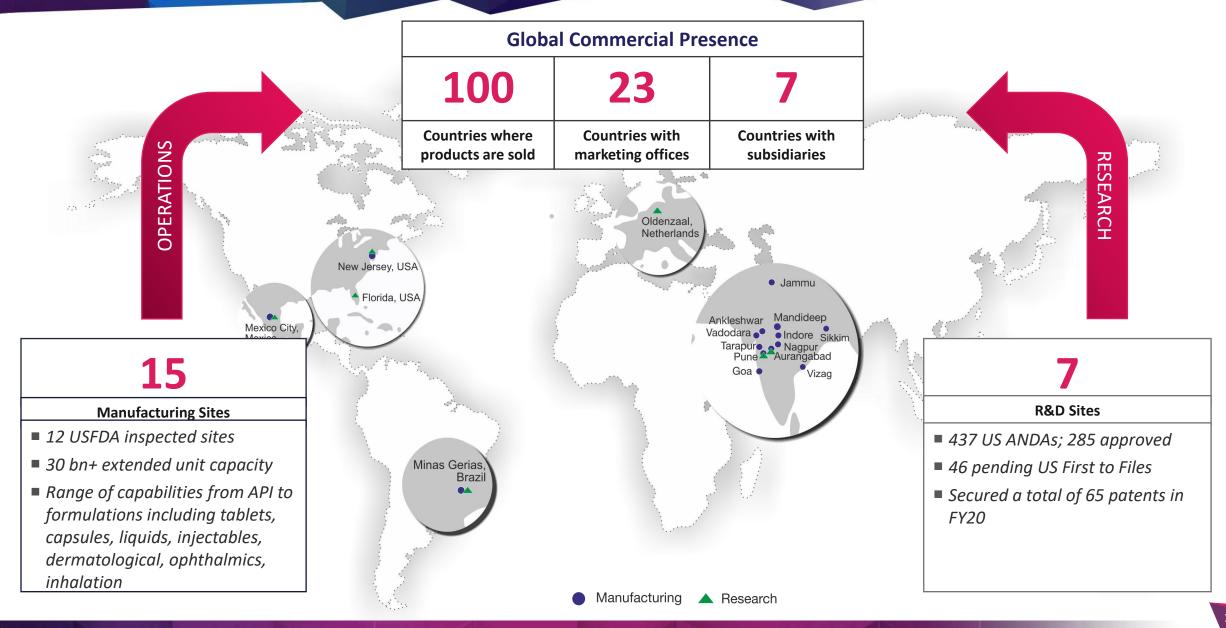
Invested INR 3.5 bn or 8.9% of sales on R&D in Q3 FY21 at 7 R&D sites globally





Manufacturing and R&D – Diverse Global Network







Thank you

Registered Office

Lupin Limited, 3rd Floor, Kalpataru Inspire, Off. Western Expressway Highway Santacruz (East), Mumbai 400 055, India.

Phone: +91 22 6640 2323 | Fax: +91 22 6640 2051





